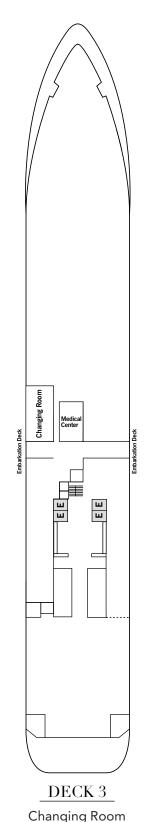
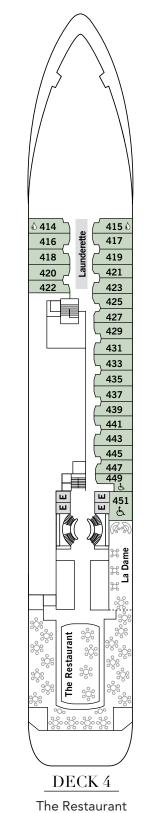
SILVER CLOUD





La Dame

Launderette

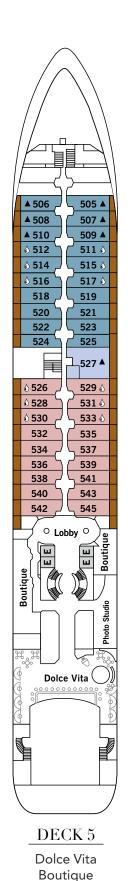
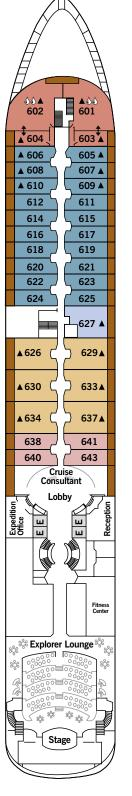
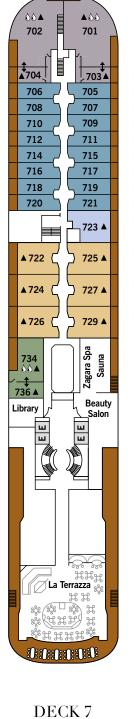


Photo Studio



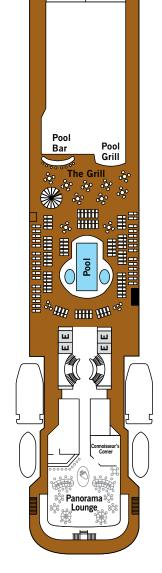




La Terrazza

Zagara Beauty Spa

Library





Pool

Pool Bar

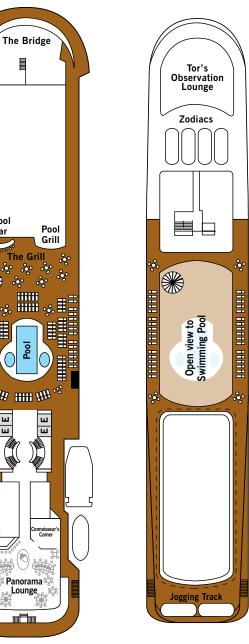
The Grill

Connoisseur's Corner

The Bridge Panorama Lounge

Tor's Observation Lounge Jogging Track

DECK 9



SUITE CATEGORIES

Owner's Suite
Grand Suite
Royal Suite
Silver Suite
Medallion Suite
Deluxe Veranda Suite
Veranda Suite
Vista Suite
SPECIFICATIONS
6
Crew
Build
Guests 240 in Polar water
Officers European
Tonnage
Length 514.14 Feet/156.7 Metre
Width
Speed 18 Knot
Passenger Decks
Connecting Suites
3rd Guest Capacity
Bath/Shower Combination
Bath & Separate Shower
Disabled Suites
449, 451
Refurbished 2017
Registry Bahama
Ice-class Rating

Deck plans are for illustration purposes only and may be subject to change.

Suite diagrams shown are for illustration purposes only and may vary from actual square footage. Please refer to suite specifications for square footage.

* Please note that The Grill opening hours are subject to weather and destination conditions.

Medical Centre

SILVER CLOUD Suite Diagrams

All suites feature: • Butler service

• Refrigerator and bar

setup stocked with your

preferences • Pillow menu

- Plush bathrobe
- Personalised stationary
- Umbrella
- Luxury bath amenities
- Direct dial telephone(s)
- Dual voltage 110/220 outlets
- Complimentary Wifi for all suites

• Flat-screen television(s) with Interactive Media Library

• Champagne on arrival



OWNER'S SUITE

Available as a one-bedroom configuration or as two bedrooms (as illustrated) by adjoining with a Vista Suite.

ONE BEDROOM: 587 SQ. FT. / 55 M² INCLUDING VERANDA (89 SQ. FT. / 8 M²)

TWO BEDROOM: 827 SQ. FT. / 77 M² INCLUDING VERANDA (89 SQ. FT. / 8 M²)

- Large veranda with patio furniture and floor-to-ceiling glass doors; bedroom two has additional large picture window
- Living room with sitting area; bedroom two has additional sitting area
- Separate dining area
- Twin beds or queen-sized bed; bedroom two has additional twin beds or queen-sized bed
- Marble bathroom with full-sized bath and separate shower; bedroom two has additional marble bathroom with shower (no bath as indicated in diagram)
- Walk-in wardrobe(s) with personal safe
- Vanity table(s) with hair dryer
- Writing desk(s)
- Bose® Sound system with Bluetooth Connectivity
- Unlimited Premium Wifi
- Illy® Espresso machine



GRAND SUITE

Available as a one-bedroom configuration or as two bedrooms (as illustrated) by adjoining with a Veranda Suite.

ONE BEDROOM: 1,019 SQ. FT. / 95 M² INCLUDING VERANDA (145 SQ. FT. / 14 M²) TWO BEDROOM: 1,314 SQ. FT. / 122 M² INCLUDING VERANDA (194 SQ . FT./18.5 M²)

- Two verandas with patio furniture and floor-to-ceiling glass doors; bedroom two has additional veranda
- Living room with sitting area; bedroom two has additional sitting area
- Separate dining area
- Twin beds or queen-sized bed; bedroom two has additional twin beds or queen-sized bed
- Marble bathroom with full-sized bath and separate shower; bedroom two has additional marble bathroom with shower (no bath as indicated in diagram)
- Walk-in wardrobe(s) with personal safe
- Vanity table(s) with hair dryer
- Writing desk(s)
- Bose® Sound system with Bluetooth Connectivity
- Unlimited Premium Wifi
- Illy® Espresso machine



ROYAL SUITE

Available as a one-bedroom configuration or as two bedrooms (as illustrated) by adjoining with a Veranda Suite.

ONE BEDROOM: 736 SQ. FT. / 69 M² INCLUDING VERANDA (126 SQ. FT. / 12 M²) TWO BEDROOM: 1,031 SQ. FT. / 96 M²

INCLUDING VERANDA (175 SQ. FT./16.5 M²)

- Large veranda with patio furniture and floor-to-ceiling glass doors; bedroom two has additional veranda
- Living room with sitting area; bedroom two has additional sitting area
- Separate dining area
- Twin beds or gueen-sized bed; bedroom two has additional twin beds or queen-sized bed
- Marble bathroom with full-sized bath and separate shower; bedroom two has additional marble bathroom with shower (no bath as indicated in diagram)
- Walk-in wardrobe(s) with personal safe
- Vanity table(s) with hair dryer
- Writing desk(s)
- Bose® Sound system with Bluetooth Connectivity
- Unlimited Premium Wifi
- Illy® Espresso machine



SILVER/MEDALLION SUITE

Silver and Medallion Suites accommodate three guests.

SILVER SUITE: 581 SQ.FT. / 54 M² INCLUDING VERANDA (92 SQ. FT. / 8 M²) MEDALLION: 517 SQ. FT. / 48 M² INCLUDING VERANDA (81 SQ. FT. / 7.6 M²)

- Veranda with patio furniture and floor-to-ceiling glass doors
- Living room with convertible sofa to accommodate an additional guest
- Sitting area
- Separate dining area
- Twin beds or queen-sized bed
- Medallion has marble bathroom with shower; Silver Suite has two bathrooms with shower
- Walk-in wardrobe with personal safe
- Vanity table with hair dryer
- Writing desk
- Bose® Sound system with Bluetooth Connectivity
- Unlimited Premium Wifi
- Illy® Espresso machine



VERANDA/DELUXE VERANDA SUITE

Some Veranda Suites accommodate three quests (Suites 505-510 and 605-610). The Deluxe Veranda Suite offers preferred central location with identical accommodation to a Veranda Suite.

295 SQ. FT. / 27 M² INCLUDING VERANDA (49 SQ. FT. / 4.5 M²)

- Veranda with patio furniture and floor-to-ceiling glass doors
- Sitting area
- Twin beds or queen-sized bed
- Marble bathroom with shower (some with bath/shower combination)
- Walk-in wardrobe with personal safe
- Writing desk
- Hair dryer
- Unlimited Standard Wifi



VISTA SUITE

240 SO FT / 22 M2

- Large picture window providing panoramic ocean views
- Sitting area
- Twin beds or queen-sized bed
- Marble bathroom with shower (some with bath/shower combination)
- Walk-in wardrobe with personal safe
- Writing desk
- Hair dryer
- Unlimited Standard Wifi











Medallion Suite



